

# **Automotive Sensor Products**

## Single/Dual Zone Solar and Ambient Light Sensors





Figure 1: Solar Sensors

#### **General Description**

Solar sensors detect the amount of solar irradiation acting on the vehicle and allow the climate control system to compute and compensate thermal loads inside of the passenger compartment for occupant comfort.

Ambient light sensors measure ambient light conditions as seen by the human eye and allow the vehicle body lighting system to automatically control the Interior or Exterior lighting features such as Daylight Running Lights or automatic dimming of instrument panel lighting.

#### **Features**

- Solar irradiation intensity measurement
- Available as Single or Dual Zone variant
- Linear output proportional to irradiance level
- Capable of integrating additional functions such as temperature sensing or alarm LED indicator
- Operates with wide range of windscreen types
- Customer tailored spectral characteristics
- Choice of connectors and terminals

#### **Benefits**

- Patented diffuser technology provides horizon to horizon response and regular characteristics
- Individual calibration using laser trimming technology
- Customized styling and mechanical interface
- Customized output and electrical interface

## **Applications**

- Automotive HVAC Control
- Interior and Exterior Lighting Control
- Visual Indicator

## **Operation**

#### **Basic Principle**

Solar radiation acts on the vehicle by generating thermal heat inside of the passenger compartment. Solar sensors measure the solar irradiation intensity by providing a signal to the vehicle climate control system to compensate solar thermal load inside of the cabin for passenger comfort.

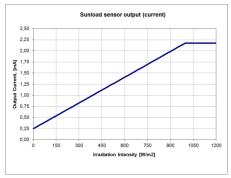
#### **Packaging Options**

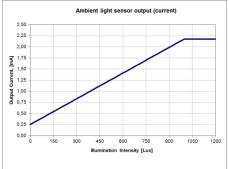
Custom packaging can be provided to meet any need, please contact Littelfuse Engineering for details.



# **Automotive Sensor Products**

# **Typical Output Response Characteristics**





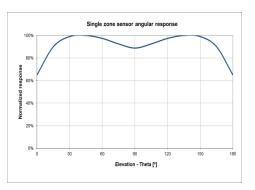


Figure 2: Output Characteristics

#### **Electrical Characteristics**

Parameter	Min.	Тур.	Max.	Unit	
Power Requirements					
5 V Supply Voltage	4.5	-	5.5	V	
Dark Current	0.025	0.25		mA	
Saturation Current		2.20		mA	
Output Type					
Analog current converted to voltage with pull-up resistor					
Temperature Range					
Operating Temperature	-40		105	°C	
Storage Temperature	-40		125	°C	

# **Typical Output Tolerances**

Parameter	Meas. Range	Tol.	Unit		
Illumination Intensity (Visible light, Ambient Response)					
Part to Part	0 to 3500 lx	± 7	%		
Over Temperature	0 to 3500 lx	± 10	%		
Over Lifetime	0 to 3500 lx	± 10	%		
Irradiation Intensity (IR Light, Sunload Response)					
Part to Part	0 to 1000 W/m <sup>2</sup>	± 5	%		
Over Temperature	0 to 1000 W/m <sup>2</sup>	± 10	%		
Over Lifetime	0 to 1000 W/m <sup>2</sup>	± 10	%		

#### Littelfuse

Website: www.littelfuse.com

Sales Support: ALL\_Autosensors\_Sales@littelfuse.com
Technical Support: ALL\_Autosensors\_Tech@littelfuse.com

Information provided by Littelfuse is believed to be accurate and reliable.

All rights reserved. Trademarks and registered trademarks are the property of their respective owners.

Littelfuse products are designed for specific applications and should not be used for any purpose (including, without limitation, automotive applications) not expressly set forth in applicable Littelfuse product documentation. Warranties granted by Littelfuse shall be deemed void for products used for any purpose not expressly set forth in applicable Littelfuse product documentation. Littelfuse shall not be liable for any claims or damages arising out of products used in applications not expressly intended by Littelfuse as set forth in applicable Littelfuse product documentation.

ASP-MKT45-0003-AA